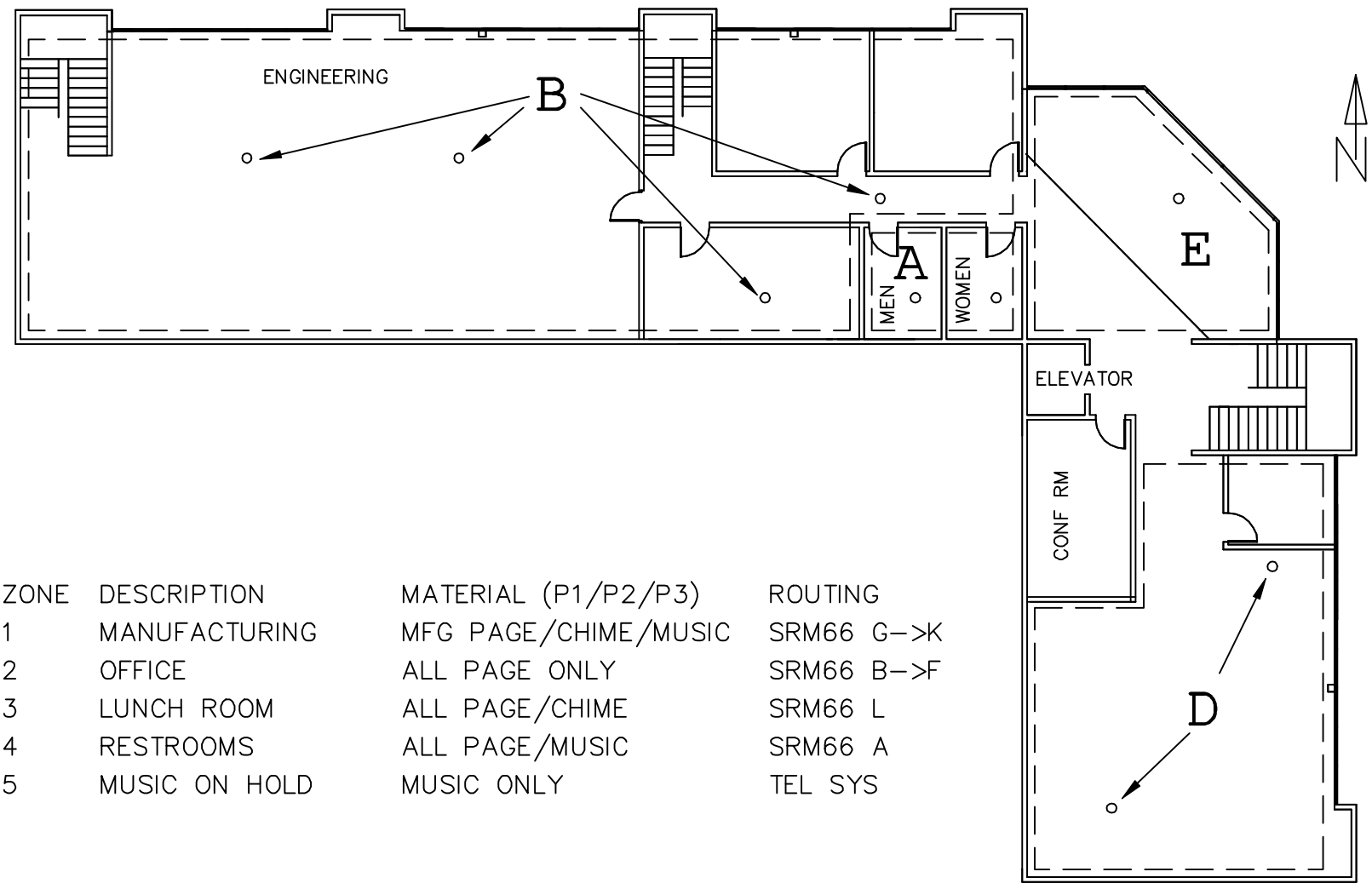

ZONE	DESCRIPTION	MATERIAL (P1/P2/P3)	ROUTING
1	MANUFACTURING	MFG PAGE/CHIME/MUSIC	SRM66 G->K
2	OFFICE	ALL PAGE ONLY	SRM66 B->F
3	LUNCH ROOM	ALL PAGE/CHIME	SRM66 L
4	RESTROOMS	ALL PAGE/MUSIC	SRM66 A
5	MUSIC ON HOLD	MUSIC ONLY	TEL SYS

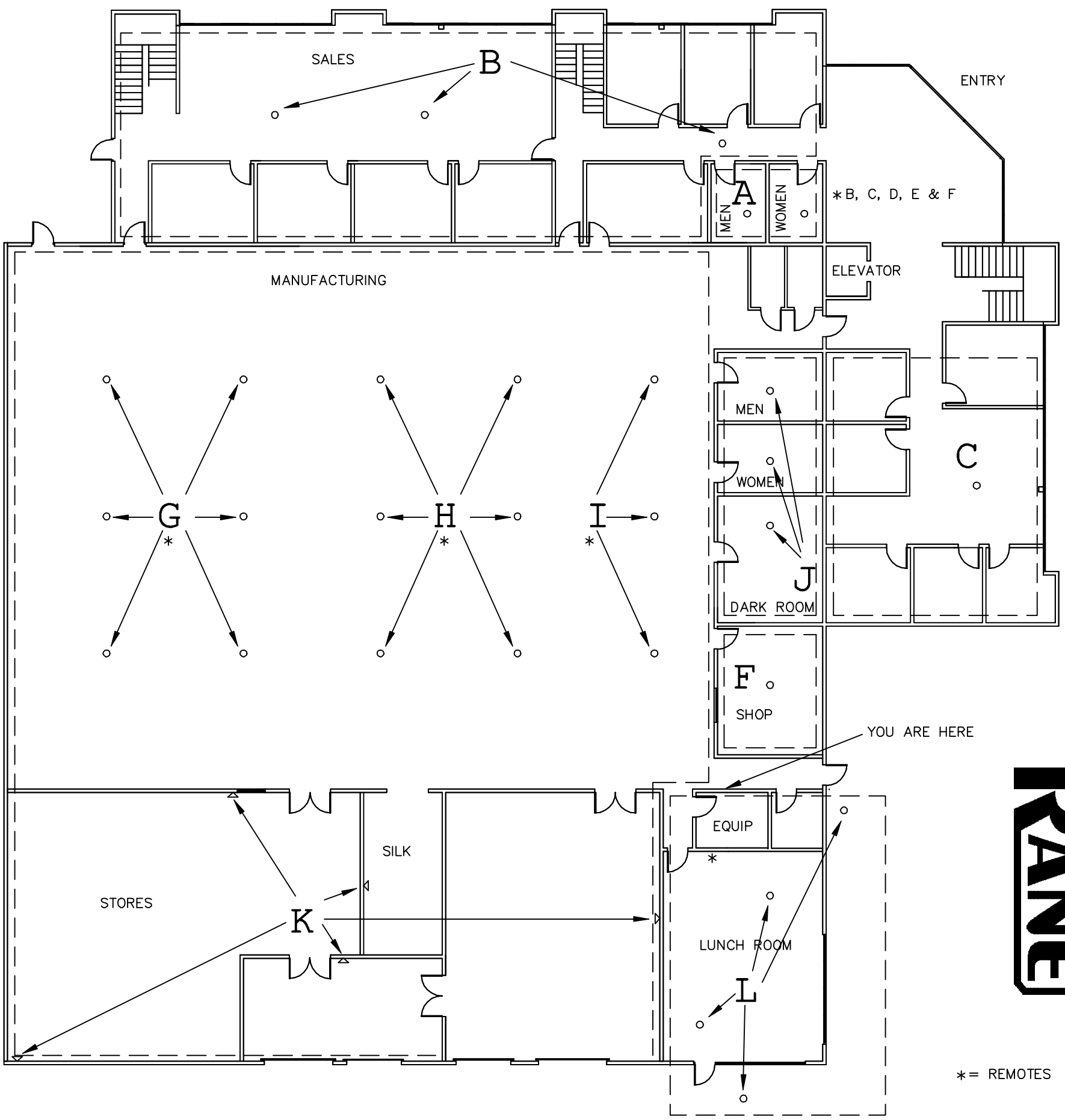

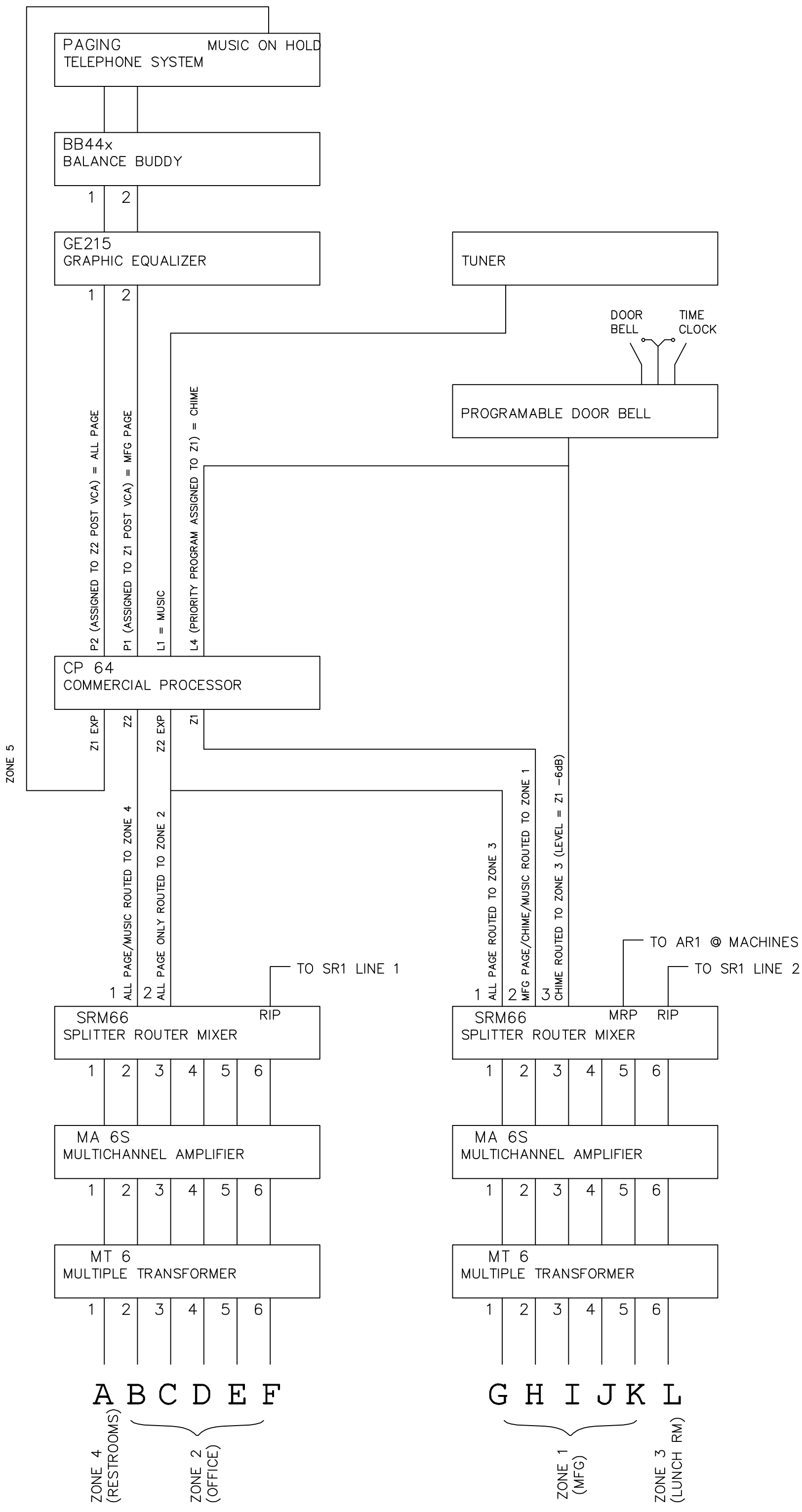
PAGING
MUSIC ON HOLD
TELEPHONE SYSTEM
BB44x
BALANCE BUDDY
1
2
GE215
GRAPHIC EQUALIZER
1
2
TUNER
DOOR BELL
TIME CLOCK
PROGRAMABLE DOOR BELL
P2 (ASSIGNED TO Z2 POST VCA) = ALL PAGE
P1 (ASSIGNED TO Z1 POST VCA) = MFG PAGE
L1 = MUSIC
L4 (PRIORITY PROGRAM ASSIGNED TO Z1) = CHIME
CP 64
COMMERCIAL PROCESSOR
Z1 EXP
Z2
Z2 EXP
Z1
ZONE 5
ALL PAGE/MUSIC ROUTED TO ZONE 4
ALL PAGE ONLY ROUTED TO ZONE 2
ALL PAGE ROUTED TO ZONE 3
MFG PAGE/CHIME/MUSIC ROUTED TO ZONE 1
CHIME ROUTED TO ZONE 3 (LEVEL = Z1 -6dB)
TO SR1 LINE 1
TO AR1 @ MACHINES
TO SR1 LINE 2
1
2
1
2
3
SRM66
SPLITTER ROUTER MIXER
RIP
SRM66
SPLITTER ROUTER MIXER
MRP
RIP
1 2 3 4 5 6
1 2 3 4 5 6
MA 6S
MULTICHANNEL AMPLIFIER
1 2 3 4 5 6
MA 6S
MULTICHANNEL AMPLIFIER
1 2 3 4 5 6
MT 6
MULTIPLE TRANSFORMER
1 2 3 4 5 6
MT 6
MULTIPLE TRANSFORMER
1 2 3 4 5 6
A B C D E F
G H I J K L
ZONE 4 (RESTROOMS)
ZONE 2 (OFFICE)
ZONE 1 (MFG)
ZONE 3 (LUNCH RM)